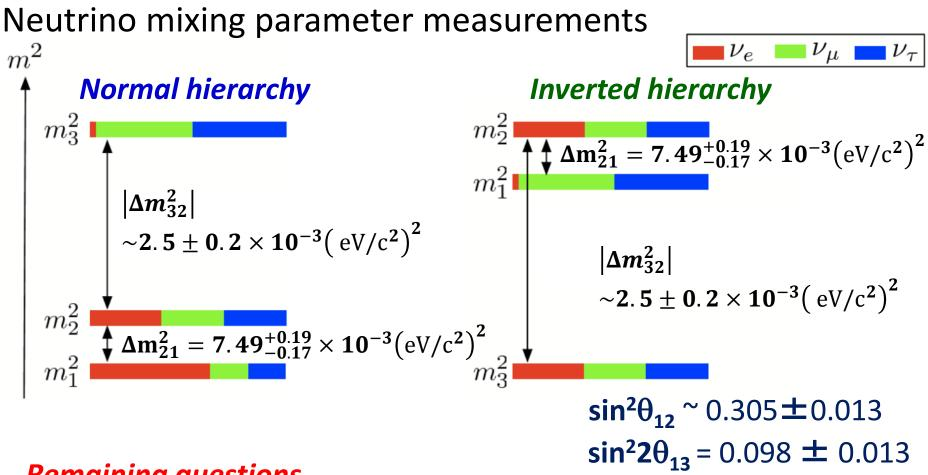
Future Long-baseline Neutrino Oscillations ~ View from Asia ~

Yoshinari Hayato (Kamioka, ICRR, UTokyo)

Used material in this presentation

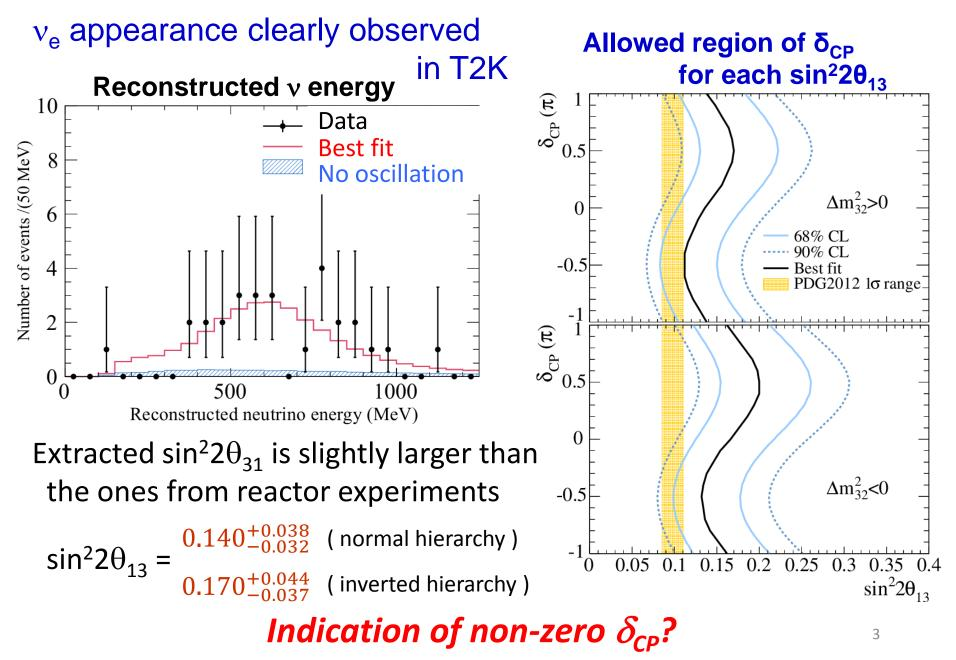
Kindly Provided by

J-PARC accelerator group, KEK neutrino group, Hyper-Kamiokande working group, and MOMENT group.

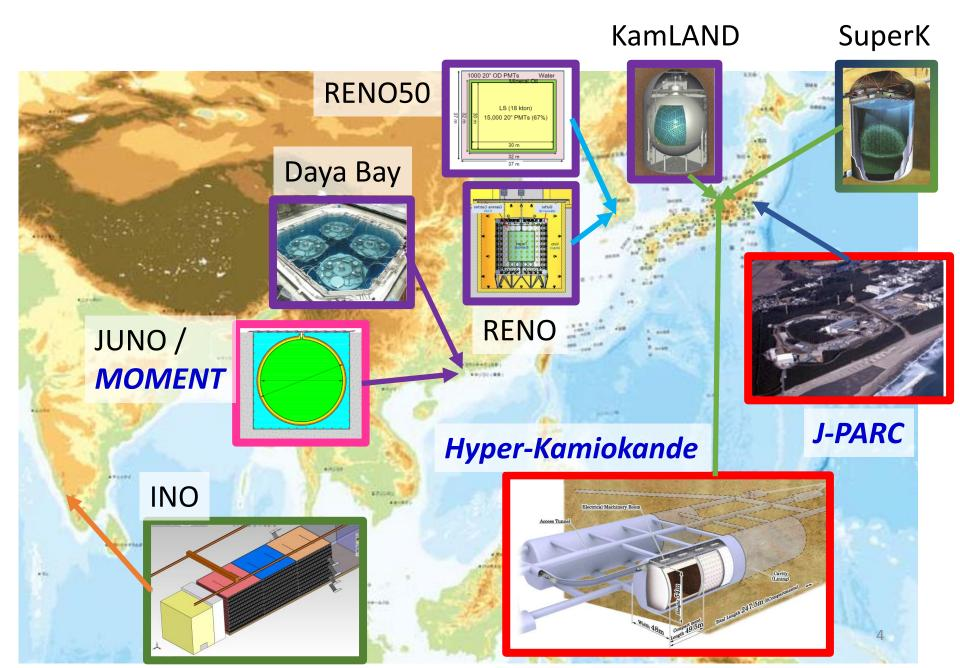


Remaining questions

 1) θ₂₃ is really 45° or < 45° or >45°? Current uncertainty of sin²θ₂₃ is still large ~ 10% level sin²θ₂₃ = 0.514 ± 0.055 (T2K 2014)
 2) CP is violated or not (δ = 0 or not)?
 3) Mass hierarchy ~ which is heavier ? (Δm²₃₂ > 0 or < 0?) 2 Recent results from Reactor & T2K



Neutrino experiments & related facilities in Asia



J-PARC neutrino beam & Hyper-Kamiokande



J-PARC neutrino beam line

One of the most powerful beamlines in operation and further intensity upgrade (>750kW) is undergoing. *Hyper-Kamiokande*

World largest water Cherenkov detector (fid. vol. 560 kt.)

Powerful combination

to search for the lepton sector CP violation! 6

J-PARC Accelerator & neutrino beamline

Proton intensity up to **750 kW** has been planned from the beginning.

Expected to achieve in 3 years.

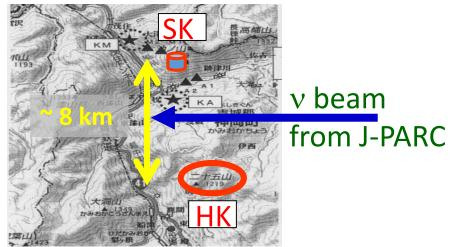
Further upgrade (> 1MW) is under study.

All the beamline components are designed to accept full 750 kW beam. Some unreplaceable components are designed to accept > MW beam.

JFY	2011	2012	2013	2014	2015	2016	2017
			Li. upgrade				
FX power [kW]	150	200	300	400			750
Cycle time of main magnet PS New magnet PS for high rep.	3.04 s	2.56 s	2.4 s		Manufact nstallatio		1.3 s
Present RF system New high gradient rf system	Install. #7,8	Install. #9			Manufacture installation/test		
Ring collimators	Additional shields	Add.collimators and shields (2kW)	Add.collimators (3.5kW)				
Injection system FX system	New injection kicker	Kicker PS improvement, Septum 2 manufacture /test LF septum, PS for HF septa manufacture /test					
	T. Koseki@1st Hyper-K meeti						

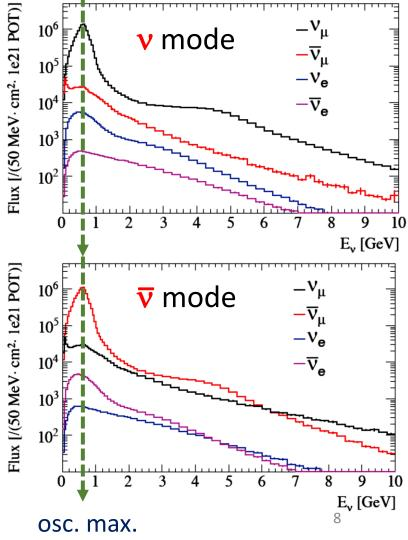
Off-axis narrow band v / \overline{v} beam

Optimized for the neutrino oscillation experiments in Kamioka. (Both for SK and Hyper-K.)



Designed to have same off axis angle at both sites.

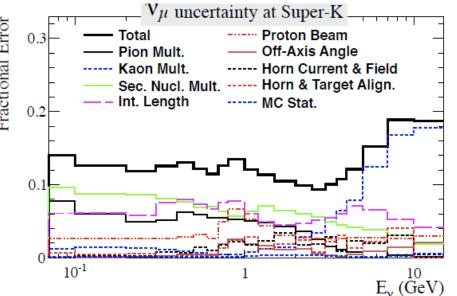
Small ν_{e} / $\overline{\nu}_{e}$ background around the flux peak



Off-axis narrow band beam

Extensive studies have been performed to understand the characteristics of the neutrino beam.

> 1) Dedicated hadron production experiments (as a part of NA61-Shine)



2) With ND280 measurements, uncertainties on the ratio (near/far ratio) is less than 2% near the flux peak.

& Further reduction is expected.

9

2) Established beam monitoring scheme. Primary, secondary (μ) and v themselves.

Properties of the neutrino beam is well understood.

Hyper-Kamiokande

Far detector "Hyper-Kamiokande"

What is not sufficient in SK? => ~ Statistics = target mass ~



Maximum utilization of resources and experiences in SK ~ Use established technology for the long term operation to achieve physics goal in timely manner.

Broad science programs

- 1) Accelerator neutrinos from J-PARC
- 2) Atmospheric, Solar, Super Nova and cosmic neutrinos
- 3) Nucleon decay searches etc....

Physics in Hyper-Kamiokande

Neutrino oscillation

- Accelerator neutrinos
- Atmospheric neutrinos
- Solar neutrinos

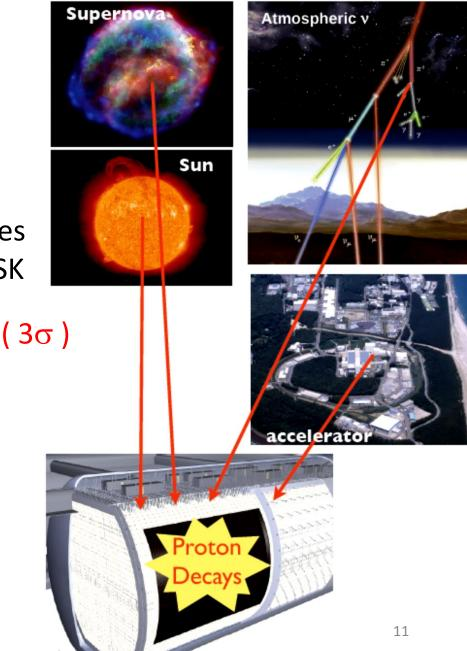
Proton decay search ~ GUT

Possible discovery with ~10 times better sensitivities than SK

 $p \rightarrow e^{+} + \pi^{0} : \sim 5.7 \times 10^{34} \text{ years}$ $p \rightarrow K^{+} + \overline{v} : \sim 1.2 \times 10^{34} \text{ years}$ (

Neutrino astrophysics

- Super nova burst neutrino
 Expected ~200,000 v events
 from SN @ 10kpc
- Relic SN neutrinos Expected several hundreds of events



Water Cherenkov detector

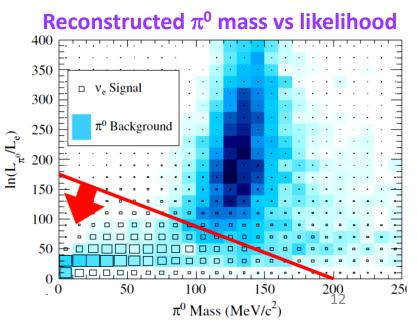
- Well established technology
 Past experiences in the long term operation
 ~ Need O(10) years of operation ~
- Continuous improvements in the data analysis

(Event reconstruction & background rejections) One particular example ~ New π^{0} rejection method ~ π^{0} used to be one of the dominant background sources

in v_e appearance search.

In the latest T2K analyses, **only 23%** is coming from π⁰s!

*) 74% of background events are beam intrinsic v_e .



Hyper-Kamiokande project

Selected one of the **27** 'top projects'

in 'Japanese master plan for large scale research projects' by Science Council of Japan

International working group was formed (<u>http://www.hyperk.org</u>)

 \sim Wide variety of physics attracts many people from the world \sim

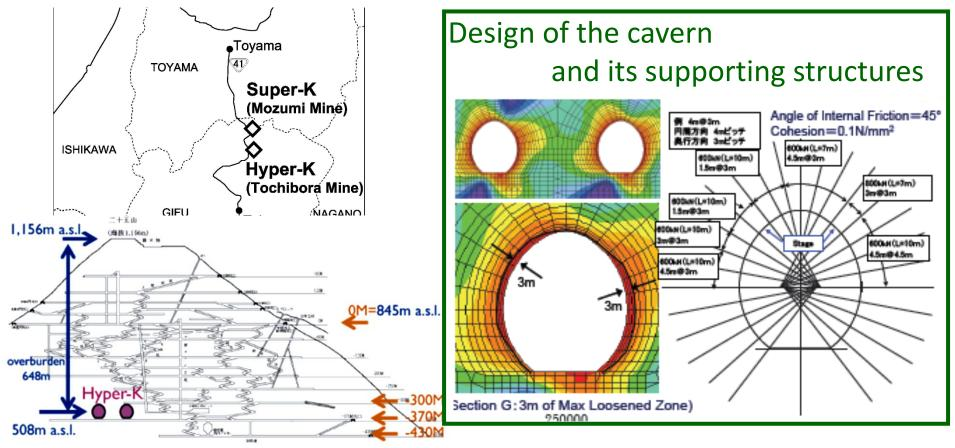
Next open meeting : July 19-22, 2014 in Vancouver

http://indico.ipmu.jp/indico/conferenceDisplay.py?confld=34



Hyper-Kamiokande detector

Is it possible to construct such gigantic detectors? Candidate site : Tochibora mine in Kamioka



Based on the geological survey and analyses,

the cavern and the supporting structures were designed.

Possible to construct HK Caverns with existing technology. 14

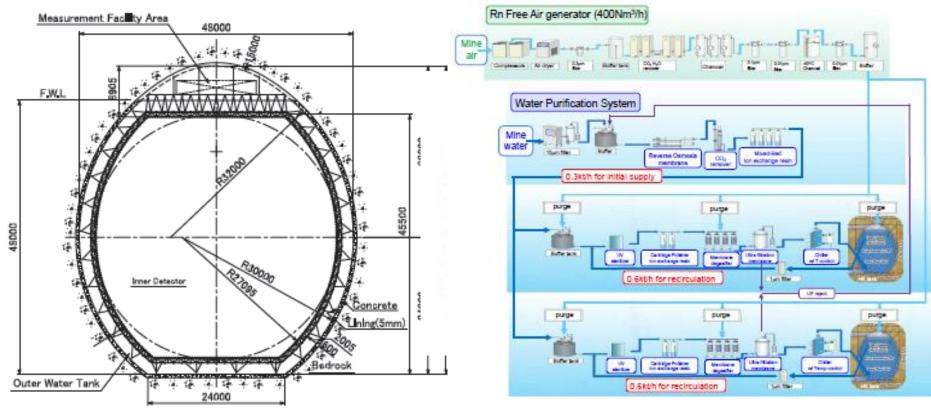
Hyper-Kamiokande detector

Design of the detector structure

Incl. PMT supports

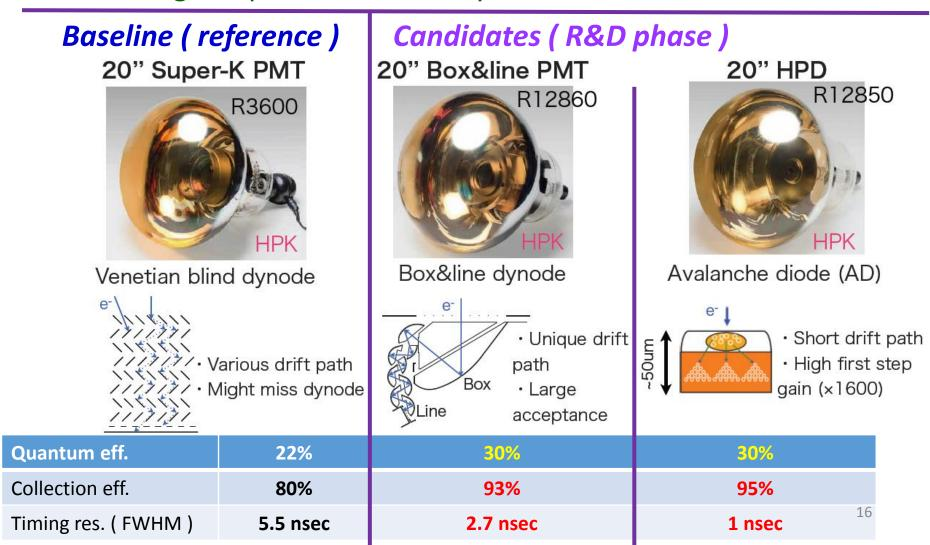
CROSS SECTION

Schematic diagram of water purification system for HK detector



Baseline design of the detector is finished based on the past experiences in SK.¹⁵ Hyper-Kamiokande detector ~ Further improvements ~

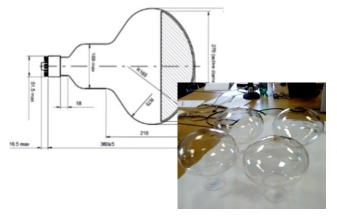
Photo sensors ~ **R&D to improve the detector performance** Better timing resolution ~ better vertex resolution Higher quantum efficiency

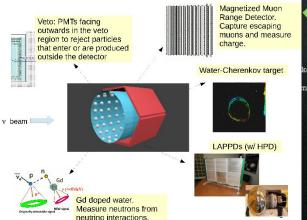


Hyper-Kamiokande detector ~ Activities in the world ~

USA ~ New PMT R&D

First WATCHMAN/Hyper-K 11" ETEL/ADIT PMT envelopes prior to glass finishing



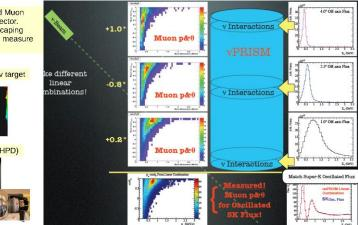


TITUS

~ Near detector designs

Europe & Canada





Canada

Photo sensor test facility



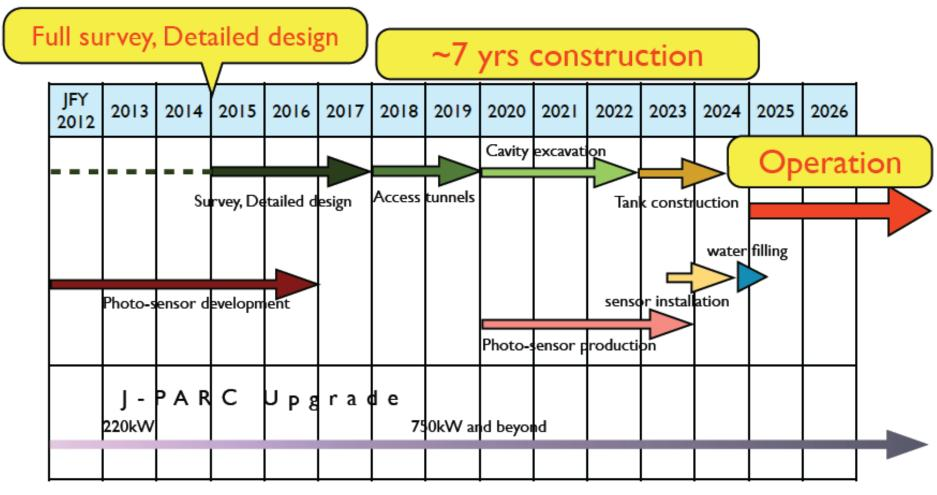
Network I/O module study

- Implemented 4 RapidIO cores in FPGA on each board; each RapidIO core has associated DMA engine.
- Managed to get each of 4 links running at 135MB/s; can also run faster, near 250MB/s, but needs to tweak DMA.
- Starting to work on the routing functionality; did some tests already, checking fail-over when cables are detected.



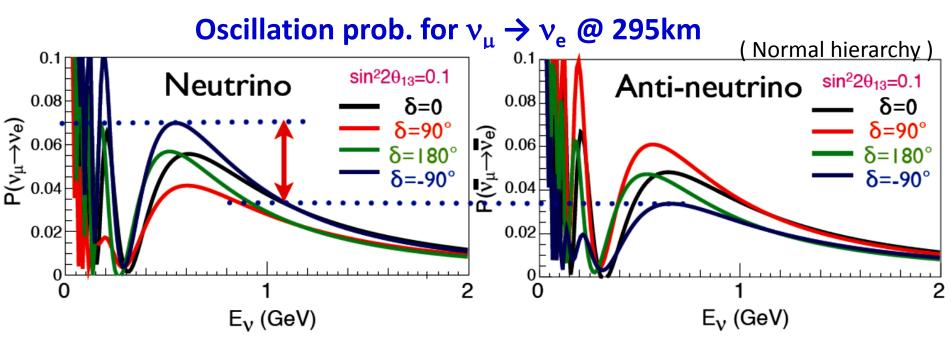
UK DAQ system, HPD/LAPPD, Calibration system R&D etc..

Hyper-Kamiokande project ~ Notional Timeline ~



- -2015 Full survey, Detailed design (3 years)
- -2018 Excavation start (7 years)
- -2025 Start operation

CP-non conservation term in osc. prob. $\propto \sin\theta_{13}\sin\delta$ ($\sin^22\theta_{13} \sim 0.1$) (sign of δ for anti-neutrino is different from neutrino)



Hyper-Kamiokande + J-PARC neutrino beam

 \simeq 3000 ν_{e} & \simeq 2000 $\overline{\nu}_{e}$ signal events are expected, when δ = 0 (7.5 x 10^7 MW \cdot sec)

Measurements of δ by comparing oscillations of v and v.

At maximum CP violation, ~25% difference from δ =0 case.

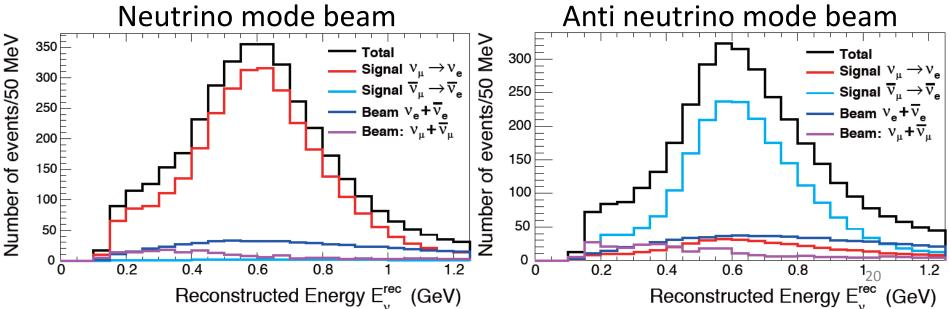
• Expected # of events for $sin^2 2\theta_{13} = 0.1$, $\delta = 0$ and NH

 $(7.5 \times 10^7 \, MW \cdot sec)$

	Signal (vµ→ve CC)	Wrong sign appearance	νμ/νμ CC	beam Ve/Ve contamination	NC
ν	3,016	28		523	172
ν	2,110	396	9	618	265

NC (π^{0}) is not the dominant background already.

Reconstructed energy of neutrino for candidate events



Systematic error Errors used in the sensitivity studies

~ Realistic estimation of the errors based on the experiences ~

	v mode		anti-v mode			(T2K 2014)		
	Ve	νμ	Ve	νμ		Ve	νμ	
Flux&ND	3.0	2.8	5.6	4.2		2.9	2.7	
XSEC model	1.2	1.5	2.0	1.4		4.7	4.9	
Far Det. +FSI		1.0	1.7	1.1		3.5	5.6	
Total	3.3	3.3	6.2	4.5		6.8	8.1	

Reduction of errors in the XSEC models

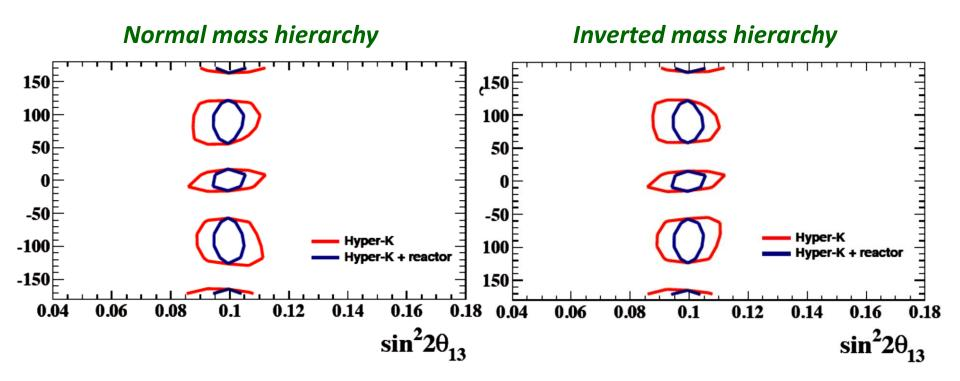
New measurements of neutrino interactions Improved theoretical modeling

Reduction of errors in the far detector + Final state interactions Increased statistics of atmospheric v control sample in HK New near (intermediate) detectors with H₂O target (incl. Water Cherenkov detector) 21

Use both # of observed events

and reconstructed energy spectra of ν and $~\nu.$

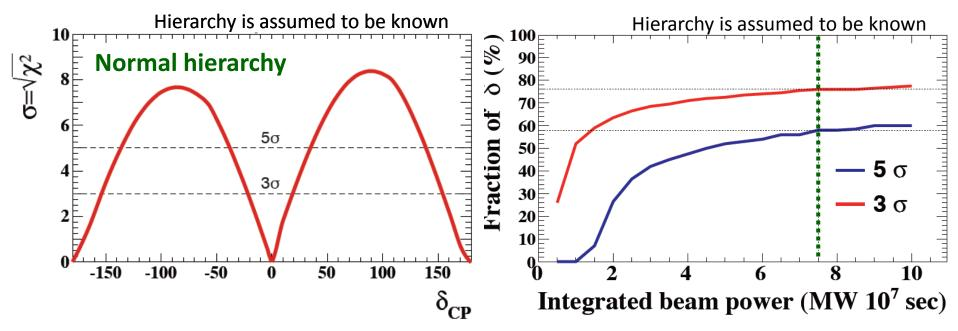
 $(@ 7.5 \times 10^7 \text{ MW} \cdot \text{sec}, v: v = 1:3)$



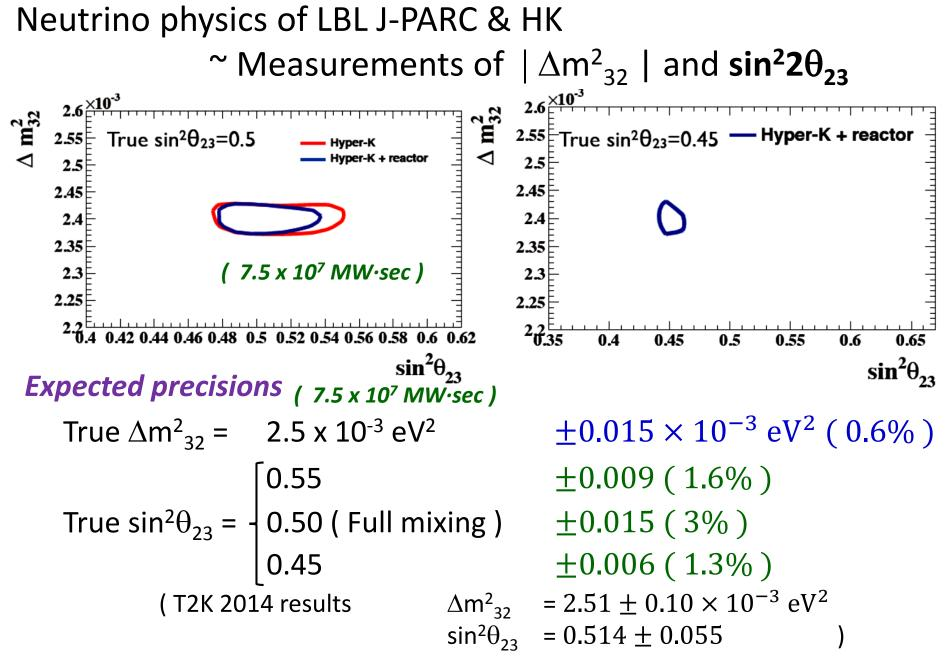
Determination power of CP δ parameter 1σ error of δ is expected to be 8° ~ 19°.

Sensitivity ~ Exclusion of $\sin \delta = 0$ (7.5 x 10⁷ MW·sec)

Fraction of δ ~ Exclusion of $\sin \delta = 0$



Exclusion of $\sin \delta = 0$ **76%** of δ at **3** σ level and **58%** of δ at **5** σ level with realistic systematic error estimations.



Large improvements & good chance to identify non-maximal mixing.

MOMENT ~ a muon decay medium baseline neutrino facility ~

MOMENT ~ a muon decay medium baseline neutrino facility

Future accelerator based neutrino oscillation experiment in China

Intended to study CP violation in the lepton sector

Lowering the energy to largely reduce backgrounds from pion productions.

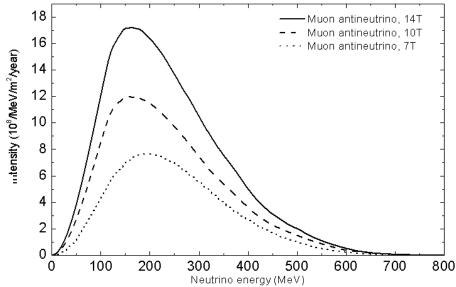
Planned baseline is ~ 150km Mean beam energy is tuned ~ 240 MeV.

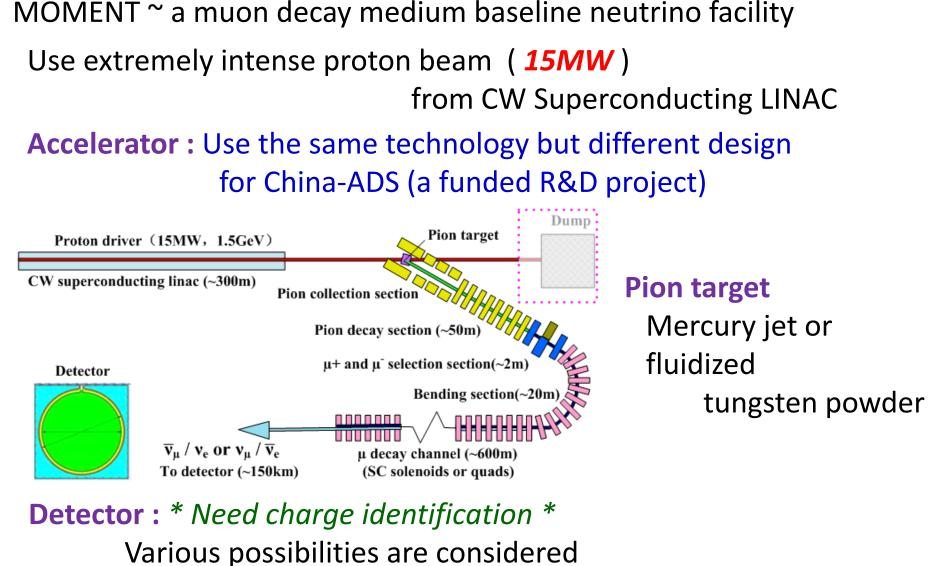
Neutrino beam from muon decays (Conventional neutrino beam uses v from pion decays)

Expected neutrino flux

(Depends on the level of the pion capture field at target)

14T Field : **4.7 x 10¹¹** v/m²/year (7T Field : 2.1 x 10¹¹ v/m²/year)





Water Cherenkov detector with Gd (like GAZOOKS) Magnetized Iron detector (MIND) Magnetized liquid Argon detector Summary ~ It's time to start new experiments to explore CP violation in the lepton sector. ~

J-PARC neutrino beam with Hyper-Kamiokande

- Utilize existing intense neutrino beamline with upgrades
 ~ Well understood and under control.
- Feasible Gigantic Water Cherenkov detector

Established detector technology ~ Feasible

Proven excellent performance in physics analyses Proven long term stability

Further reduction of the cost

& performance improvements

Realized by new technology and analysis methods (Will be confirmed with the test detectors and SK.)

Broad physics opportunities

Various sources of neutrinos, nucleon decay etc..

MOMENT ~ a muon decay medium baseline neutrino facility Different configuration of a new experiment with a new design of intense neutrino beam production 28

Fin.

Introduction

Parameters

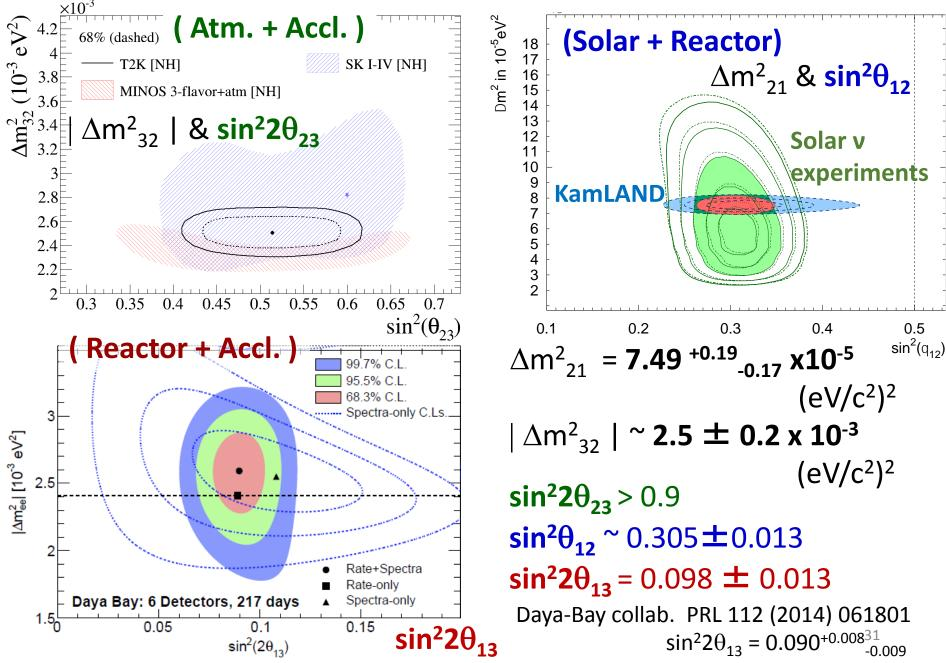
Neutrino oscillation ~ discovered in 1998 & extensively studied. Flavor mixing & non-zero neutrino mass

~ Beyond the standard model ~

• 3 oscillation angles $(\theta_{12}, \theta_{23}, \theta_{13})$

• 2 mass differences (Δm_{12}^2 , Δm_{32}^2) 1 CP phase (δ) PMNS Matrix $(U_{\alpha i})$ $|v_{\alpha}\rangle = \Sigma U_{\alpha i} |v_{i}\rangle$ Weak Mass eigenstates $s_{ii} = \sin \theta_{ii}, c_{ij} = \cos \theta_{ij}$ $U \doteq \begin{pmatrix} 1 & 0 & 0 \\ 0 & c_{23} & s_{23} \\ 0 & -s_{23} & c_{23} \end{pmatrix} \begin{pmatrix} c_{13} & 0 & s_{13}e^{-i\delta} \\ 0 & 1 & 0 \\ -s_{13}e^{i\delta} & 0 & c_{13} \end{pmatrix} \begin{pmatrix} c_{12} & s_{12} & 0 \\ -s_{12} & c_{12} & 0 \\ 0 & 0 & 1 \end{pmatrix} \cdot \begin{pmatrix} 1 & 0 & 0 \\ 0 & e^{i\frac{\alpha_{21}}{2}} & 0 \\ 0 & 0 & e^{i\frac{\alpha_{31}}{2}} \end{pmatrix}$ Atmospheric Solar Reactor & Accelerator & Accelerator & Reactor 30

Neutrino oscillation parameter measurements



Next step ~ Prospects of the current experiment

- Current generation experiments (T2K and NOvA) are expected to lead the study of the CP violation in the lepton sector. 0.65
- However, the expected sensitivity of CPV is ~ 2₀ level



for the study of CPV

rue sin²(θ_{23}) 0.45 0.4 0.35 -150 -100 -50

0.6

0.55

0.5

Region where $\sin \delta = 0$

T2K alone

Red

can be excluded by 90% C.L.

Blue NOvA alone Black T2K + NOvA

0

True δ_{CP}

50

100 150

Normal hierarchy

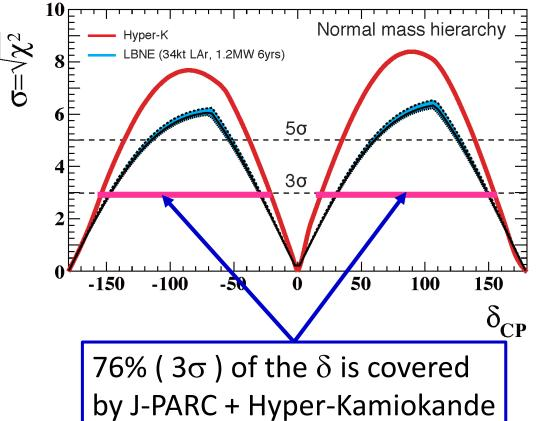
and mass hierarchy

Both T2K / NOvA : full POT (POT fraction : 50% v + 50% anti-v) Assuming 5% (10%) normalization uncertainty on signal (background) Assuming true: $\sin^2 2\theta_{13} = 0.1$, $\Delta m^2_{32} = 2.4 \times 10^{-3} \text{ eV}^2$ 32 θ_{13} constrained by $\delta(\sin^2 2\theta_{13}) = 0.005$

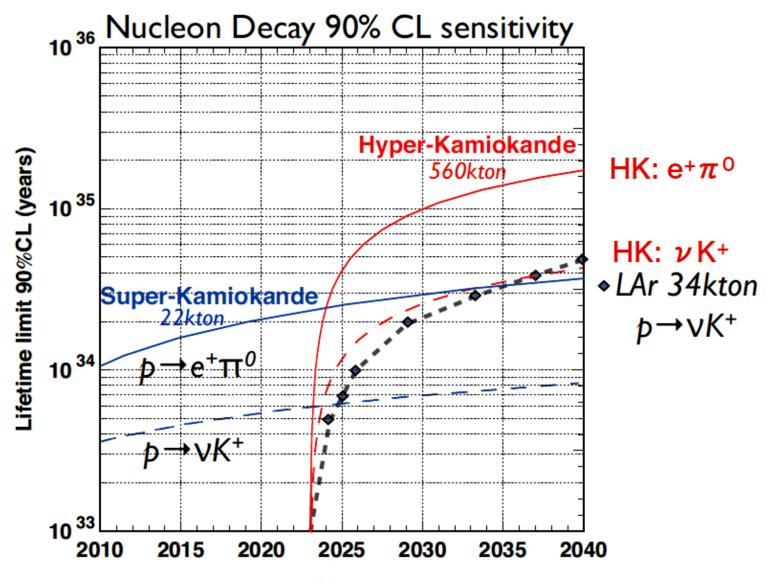
Excerpts from the P5 report

For a long-baseline oscillation experiment, based on the science Drivers and what is practically achievable in a major step forward, we set as the goal a mean sensitivity to CP violation of better than 3σ (corresponding to 99.8% confidence level for a detected signal) over more than 75% of the range of possible values of the unknown CP-violating phase δ_{CP} .

Sensitivity of δ



Sensitivity of proton decays



Year

